

Guide for registering in Sooke-West Shore CCRR Child Care Sector Events and Workshops

Step 1: Follow the <u>link</u> or QR code to the Bookings page.

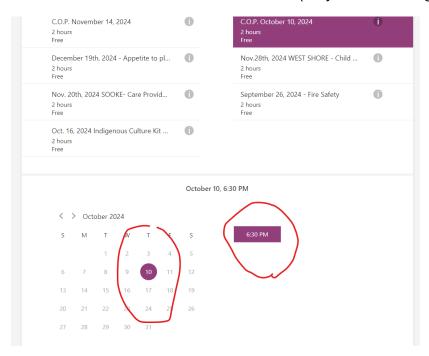


Step 2: Select desired event or workshop (it will highlight in pink).

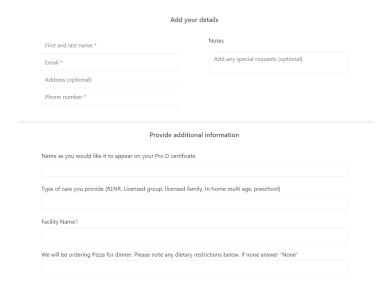


Step 3: Scroll to month of desired event using the arrows.

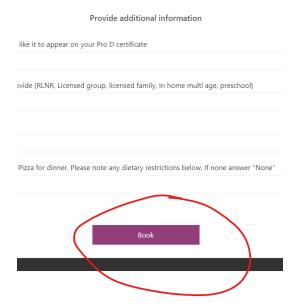
Select Date AND Time of the event (they need to be highlighted pink)



Step 4: Fill in all information boxes (with and without asterisks) for the booking.



Step 5: Once steps 2-4 are complete (**all** information entered and selected), click the 'Book' button



Completion:

Your registration will be complete when the 'Thank you for booking with us' pop-up screen appears and you receive a confirmation email. If you do not get this pop-up screen, or a confirmation email – your registration has NOT gone through. If this is the case, please try again (check that all information is selected, highlighted and entered). If you find that it is still not working, please contact us either by phone (250-940-4882) or email (Sooke-WestShoreCCRR@sfrs.ca) and we will be happy to help you register.

